



FELT SUB SANDWICH DATTERN

INCLUDES BREAD, MEATS, CHEESE, TOPPINGS, MARINARA SAUCE & MEATBALLS

Shopping List

- Embroidery/Hand Sewing Needles
- Ball Pins
- Scissors (Sharp enough to cut felt!)
- Poly-Fil
- Low Loft Batting
- Chipboard 8.5" x 6" piece
- Foil 8" x 9" piece
- Felt Colors 9x 12 Sheet
 - 2 Antique White/Ivory
 - 1 Cashmere Tan
 - 1 Gold
 - 1 Yellow
 - 1 Walnut Brown
 - 4 Baby Pink
 - 1 Black
 - 1 White
 - 1 Purple Pizzazz
 - 1 Sandstone
 - 3 Red
 - 1 Apple Green
 - 1 Kelly Green
 - 1 Olive Green
- DMC Embroidery Floss Skein 1 each
 - o DMC ECRU
 - o DMC 437
 - o DMC 742
 - o DMC 307
 - o DMC 3371
 - o DMC 151
 - DMC 310 (Don't need unless you plan to stitch your olives)
 - O DMC BLANC
 - o DMC 552
 - o DMC 321
 - o DMC 702
 - o DMC 890
 - o DMC 732

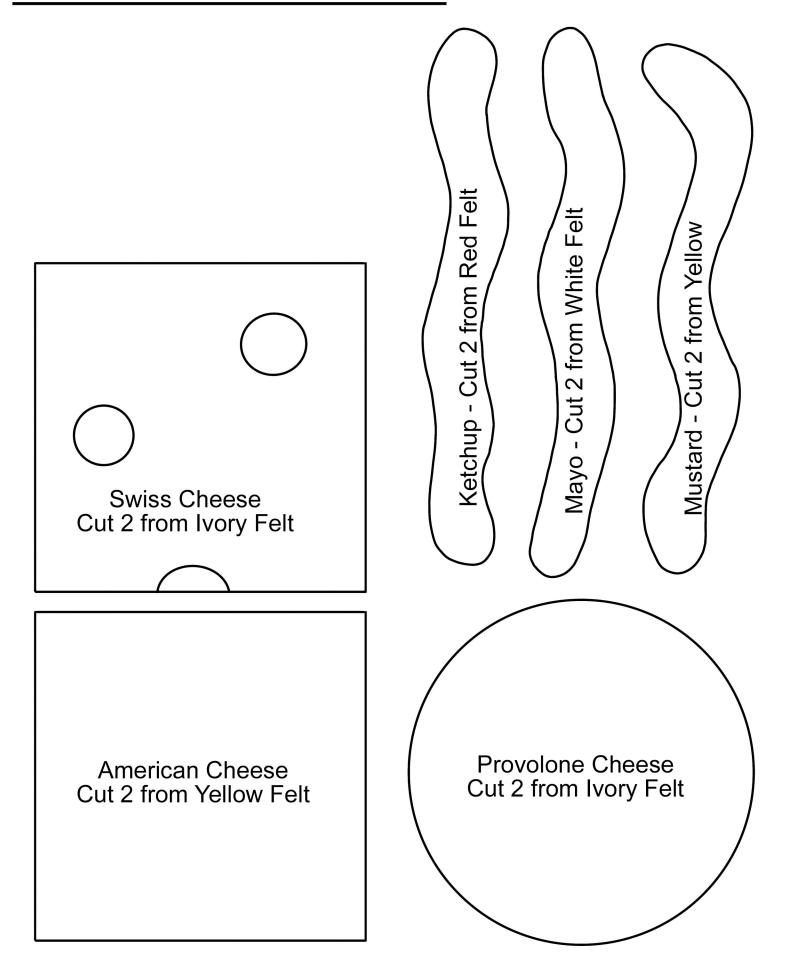
All Components Bread, Meatballs & Marinara, Meats Cheese & Condiments, and Condiments



Cheese & Condiments American, Swiss, & Provolone Mayo, Mustard, and Ketchup



Cheese & Condiments



Bread - Top and Bottom Bun Chipboard is inserted on the flat side of the bun for stability Poly Fil is put on top for more roundness



Top Bun - Cut Outs are made for a more realistic look



Bread



Top Cut Outs
Cut 3 from Ivory
Felt


Top & Bottom Bun Inside Cut 2 from Ivory Felt

For stability cut 2 slightly smaller from chipboard

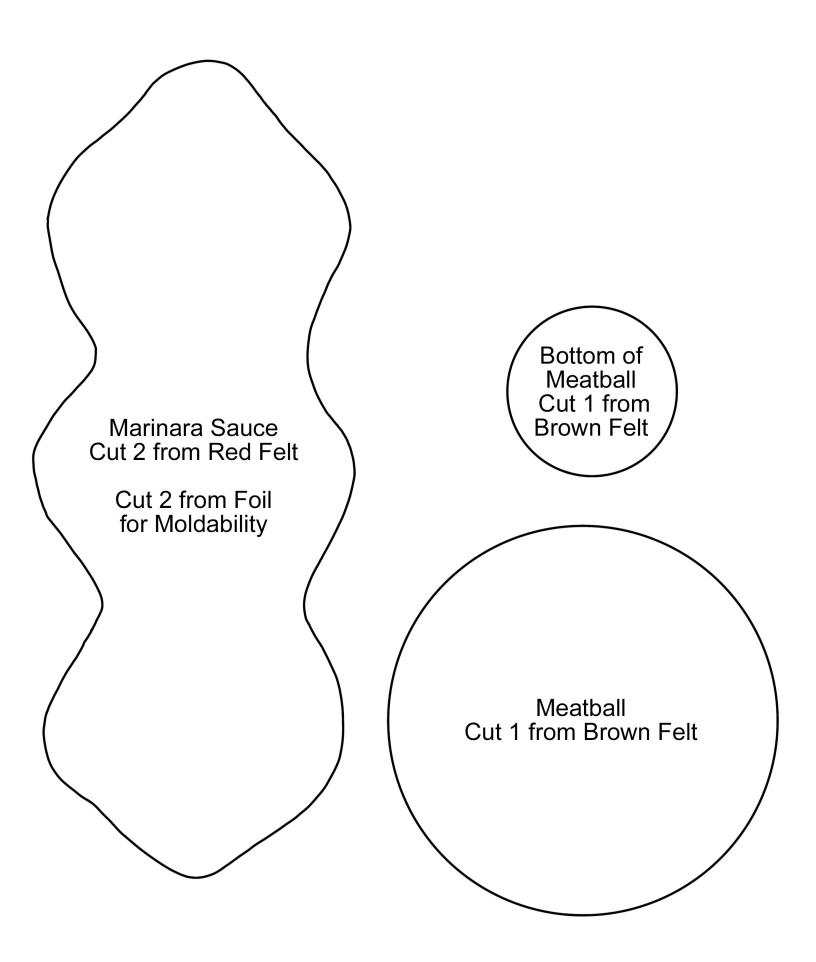
Meatballs & Marinara Sauce Foil is added to the Marinara Sauce for moldability



A running stitch is used to give the meatballs their round shape. Poly-fil is also added to help keep it's shape.



Meatball & Sauce



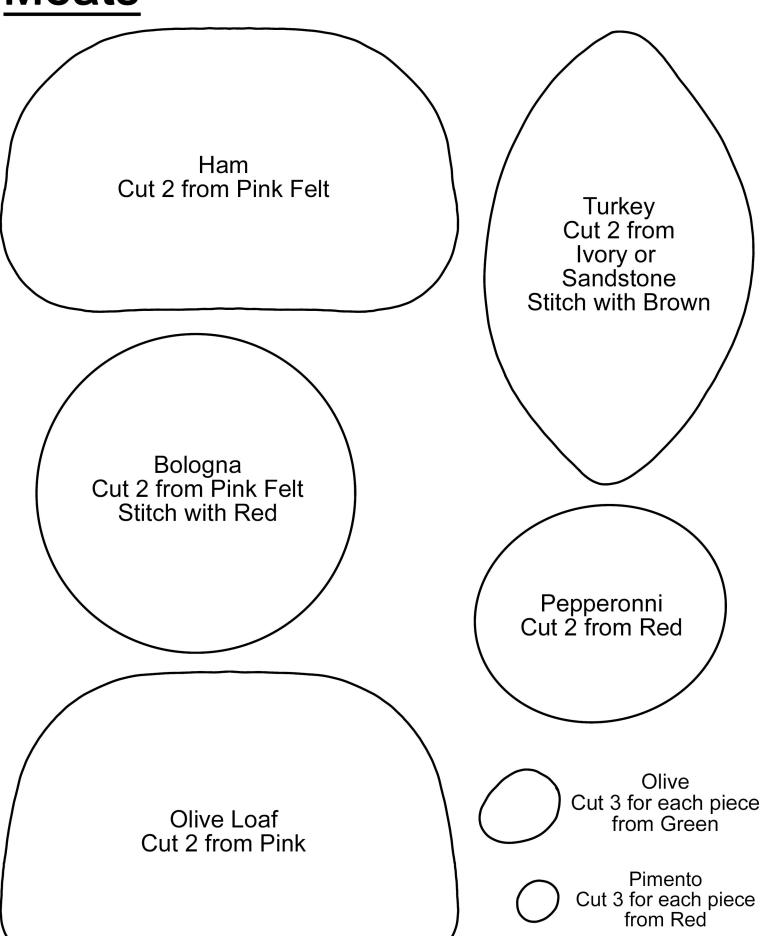
Meats
Ham, Bologna, Pepperonni, Olive Loaf and Turkey
A different color stitching on bologna & turkey give a more realistic look.



Toppings Cucumber, Onion, Olives, Green Pepper, Banana Pepper, Pickles Tomato & Lettuce



Meats



Olive Cut 1 from Black Felt

Green Pepper Cut 4 from Green Felt

Banana Pepper - Cut 1 from Yellow Felt